OCV CONTROL VALVES

- MULTIPLE PRESSURE AND FLOW CONTROL FUNCTIONS IN ONE VALVE
- SIMPLE DESIGN, RELIABLE PERFORMANCE
- **ROBUST HEAVY DUTY CONSTRUCTION**
- **EASILY SERVICED INSITU**
- VARIETY OF BODY MATERIALS AVAILABLE
- 1.1/4 INCH TO 24 INCH SIZES AVAILABLE
- **5 YEAR WARRANTY**

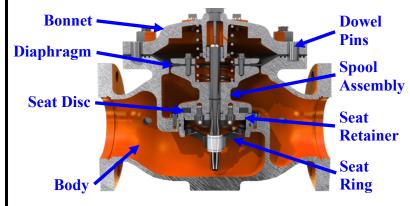
About OCV.

OCV Control Valves is a worldwide industry leader in designing hydraulically-operated, diaphragm-actuated, automatic control valves. They deliver the highest quality valves to a range of industries, including Waterworks, Fire Protection, Commercial Plumbing and Fuel Handling. Aljac now distributes the OCV Valve for the fuels handling sector.

Description.

The OCV 65 Series Basic Globe Valve and 65 Series Basic Angle Valve are full port engineered valves. When equipped with a variety of pilots and accessories the valves perform a wide range of automatic fluid control functions. The 65 Series valve is reliable and hard working, with a simplicity of design that ensures minimal wear for exceptional performance and longevity, and comes with a 5 year warranty (subject to OCV Terms and Conditions). It consists of only three major components, the body, bonnet and diaphragm assembly. The 65 Series valve is self contained and operates automatically using line pressure and can be fully overhauled without removing it from the pipeline.

Major Components.



Tel: 44 (0) 1932 269869.

Aljac Fuelling Components Ltd., Pitfield House, Station Approach, Shepperton, Middx. TW17 8AN. UK. Fax: 44 (0) 1932 269230.

email: sales@aljac.com

DSS1142-10

Mode Of Operation.

The valve status is determined by controlling the pressure above the diaphragm, and this sets the spool/seat position.

Valve Closed

Valve Open

Upstream Pilot open, Downstream Pilot closed. Valve inlet pressure is applied to the cover chamber, pressuring the diaphragm. The valve is closed drip-tight.

Upstream Pilot closed,

Downstream Pilot

open. Valve cover

chamber pressure is

vented downstream.

Valve Modulating When the valve is

The valve is fully open.

between fully open and fully closed, the valve's

control pilots modulate

positioning the valve to

control the desired flow

properties (depending

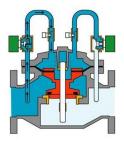
on which particular

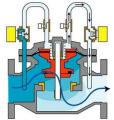
control pilots are

installed).

the pressure in the

cover chamber,





Available Functions.

Position Indicator/Limit Switches: Allows the Valve open/closed status (stem position) to be visually observed and provide external control signals.

Manual Override: Ball valves are installed in the control pilot system to manually override the main Valve functions.

Rate Of Flow Control: The Valve controls the system flow rate to an adjustable pre-set value.

Single Stage On/Off: A solenoid is fitted which allows the Valve to be opened and closed from a remote location (voltage to be specified).

Digital Control: Two solenoids are fitted which allow the Valve to control the system flow rate and open/closed status (voltage to be specified). This is used in conjunction with digital metering systems. **Two Stage Preset:** Two solenoids are fitted which react to signals from a flow meter preset register. The Valve opens in one stage and closes in two stages to reduce system pressure surges.

Pressure Reducing/Control: The Valve controls the maximum downstream pressure to an adjustable pre-set value despite varying upstream pressure conditions.

Differential Pressure Control: The Valve operates on/off to control the differential pressure between two points in the system. This is commonly used as an air eliminator shut off valve in flow metering systems.

Non Surge Check: The Valve opens at an adjustable speed to minimise surge pressures during pump start up and closes quickly to prevent reverse flow on pump shut down.

Tank Level Control: The Valve is used in conjunction with a remote float pilot to shut off flow into a tank when a high level is reached.

Pressure Relief/Sustaining: The Valve opens to relieve an excessive upstream pressure (Pressure Relief) or closes to prevent the upstream pressure falling below a pre-determined level (Pressure Sustaining). **Deadman Control:** The Valve opens and closes in response to a signal from an electric, hydraulic or pneumatic 'deadman' control system. This is commonly used on truck loading stands.

Filter Water Separator Discharge Control: The Valve opens and closes in response to a float pilot fitted to the filter vessel to prevent discharge of a water slug into the downstream fuel system.

Multiple combinations of the above functions can be fitted to a single valve, for example, Rate Of Flow Control, Pressure Reducing and Non Surge Check functions can be combined.



Differential Pressure Control




Hydraulic Deadman and Pressure Control



FWS Discharge Control



Single Stage On/Off



Digital Control



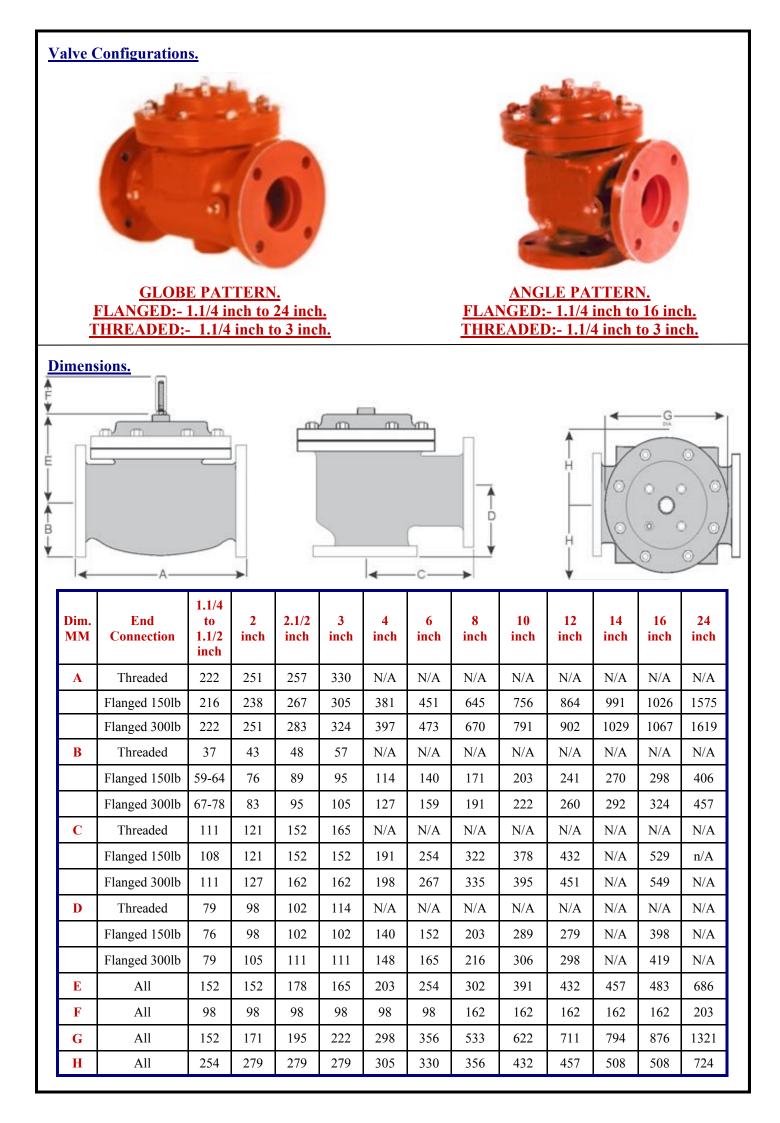
Two Stage Preset with Rate of Flow Control

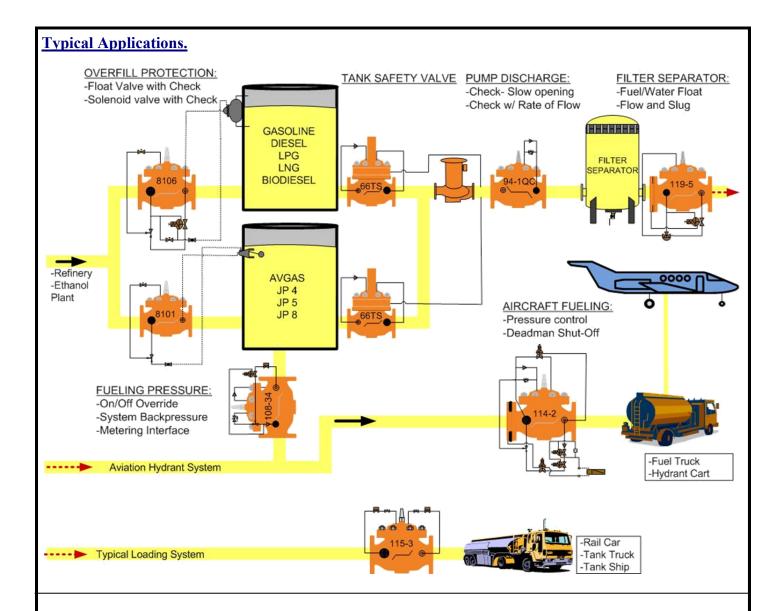


Pressure Reducing/ Control



Non Surge Check with Rate of Flow Control





Material Of Construction.

Body/Bonnet: Carbon Steel ASTM A216WCB (Epoxy coated), Stainless Steel (all grades), or Aluminium. Stem: Stainless Steel. Spring: Stainless Steel. Seat Ring: Stainless Steel. Diaphragm: Viton (Nylon Reinforced). Seals: Viton. Control Pilot Valves: Stainless Steel. Control Pilot Valve Pipework: Stainless Steel.

Operating Parameters.

Maximum Working Pressure: Threaded. 44.0 Bar. Flanged ANSI B16.5 150lb.19.6 Bar. Flanged ANSI B16.5 300lb. 51.0 Bar. Maximum Operating Temperature: 110 degC.

How To Order.

Contact the Aljac Sales Department and specify the following:-Fluid. Valve Size. Body Material. Angle or Inline pattern. Required end connections. Functions (Control Pilot options). Required set points. System operating parameters (flow rate and pressure).